

SITMATIC°

GSA Pricing & Specification Guide 2017

Effective 4/1/17 Version 1.0





General Services Administration



Federal Supply Service

Authorized Federal Supply Price List (Catalog)

On-line access to contract ordering information, terms and conditions, Up-to-date pricing, and the option to create an electronic delivery order are available through GSA Advantage!®, a menu-driven database system. The INTERNET address GSA Advantage!® is: GSAAdvantage.gov. For more information on ordering from Federal Supply Schedules click on the FSS Schedules button at fss.gsa.gov.

SITMATIC

1800 Raymer Avenue Fullerton, CA 92833

Toll Free: (800) 288-1492 Fax: (714) 888-2500 www.Sitmatic.com

FSC Group 71 Furniture

Contract Number GS-28F-0015Y

Contract Period January 1, 2017 - December 31, 2021

Small Business

Cage Code: OZCJ1 / DUNS: 144375284 / SIC: 252201

1A - Special Item Number 711-17 Multiple Seating

711-18 Multi-purpose Seating

711-19 Stacking Chairs and Dollies / Trucks

1B - Lowest Price Chair 711-17 9602FF/1 \$363.66

711-18 167DC/COM \$139.73

711-19 962FL/1 \$80.39

2 - Maximum Order Limitation \$250,000

3 - Minimum Order \$100

4 - Geographical Coverage USA

5 - Point of Production USA - Fullerton, CA

6 - Discount Net Prices

7 - Quantity Discounts None

8 - Prompt Payment 3% 20 days, Net 30 days

Credit Card Orders No prompt payment terms

9A - Government Credit Card Yes!

9B - Discount for Credit Card No



10 - Foreign Item USA Production

11A - Time of Delivery 90 days after receipt of order or COM, whicheer is later.

11B - Expedited Delivery Items available for expedited delivery are noted in this price list.

12 - FOB Point Contiguous 48 states: Delivered dockside, cartoned. Some items partially

KD. Alaska, Hawaii & other destinations: FOB nearest port of embarkation.

13 - Ordering Address Sitmatic

1800 Raymer Avenue Fullerton, CA 92833 Email: orders@sitmatic.com

GSA Ordering Address www.fss.gsa.gov

14 - Payment Address Same

15 - Warranty Standard commercial warranty

16 - Export packaging charges None

17 - Acceptance of credit cards Yes

18 - Repairs Contact customer service for more information.

19 - Installation N/A

20 - Parts Contact customer service for more information.

21 - Service & Distribution Points Fullerton, CA, USA

22 - Participating Dealers None

23 - Preventive Maintenance www.sitmatic.com/fabric-catalog

24A - Environmental Attributes www.sitmatic.com/green-statement

25 - DUNS 144375284

26 - CCR Active Registration

Cancellation Charge No cancellation charges will be assessed if the customer cancels prior

to production. After production begins, actual reasonable costs will be charged. All cancellation charges will be billed within six months after

notification or cancellation.

SITMATIC° Index











AutoSit.™: Auto-tension ergonomic & conference seating

































Alpha™: Premier ergonomic seating





Allegra™: Executive and conference seating

















BigBoss™ Task: Full scale ergonomic seating



















Page 24







Posh™ Ergo Executive: Executive ergonomic seating

Page 28

Index













SITMATIC°

Posh™: Conference room and managerial seating

Posh™ Multi-purpose: Full scale beam and jury seating Page 32











Posh™ Operational: Operational seating









Posh™ Mesh: Operational and executive seating

Page 34



Page 42













Jack™: Guest, stacking, bariatric and multi-purpose seating **Jack™ Beam:** Beam seating Page 40













Easy™: Guest, stacking and multi-purpose seating

Easy™ Beam: Beam seating











ESD & Cleanroom: Electrostatic dissipative & Cleanroom seating





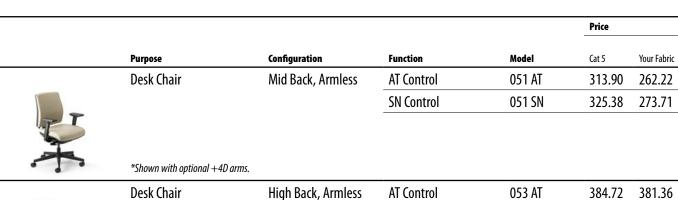






Fixed Seating: Auditorium seating, public seating and classroom solutions

SITMATIC





SN Control 053 SN 396.20 292.85

*Shown with optional +4D arms.

AT Control 057 AT 350.27 298.59 **Desk Chair** Mesh Back, Armless SN Control 057 SN 361.75 310.07

*Shown with optional +4D arms.



Task Seating

Medium Stool

Height from floor

19" - 26¾"

19" - 26¾"

19" - 26¾"

PC \$11.48

60mm parquet

tread for wood

or vinyl floor.

casters; soft

057 AT AB +4D \$445.97

AutoSit. mesh back with AutoTension control, polished aluminum base and adjustable height, width & depth arms in Category 5 fabric

Tall Stool

Height from floor

23¾" - 34"

23¾" - 34"

23¾" - 34"



Executive Seating

053 AT HR AB +3P

HFES-100

Depth

161/2"

161/2"

15"

\$535.93

COL

Ft²

16

31

16

+3N

\$28.71

Arm features include:

+3P \$72.73

Arm features include:

Polished aluminum

\$51.68

• Fixed C-arm.

• Black nylon.

• Fixed C-arm.

AutoSit. high back with AutoTension control, headrest, polished aluminum base and fixed polished aluminum arms in Category 5 fabric

COM

11/4

21/4

11/4

Yards of

54" goods

Dimensions

	Overall								
Model	Desk Chair Height	Medium Stool Height	Tall Stool Height	Depth	Width Armless	Width +4D Arms	Base Diameter		
051	34½" - 43½"	37½" - 49¼"	42¼" - 56½"	21"	19¼″	25" - 28¼"	27"		
053	38" - 47"	41" - 52¾"	46¾" - 60"	21½"	19¼″	25" - 28¼"	27"		
057	401/4" - 471/2"	43¼" - 53¼"	48" - 601/2"	21½″	19¼″	25" - 28¼"	27"		

Control Description

AutoTension™ control is standard on AutoSit series chairs.



AT AutoTension™

Adjustment features include:

- Free floating, auto-tension adjustable rocking that can be locked into 5 different positions.
- Backrest reclines 21° (89° to 110°) while the seat reclines 9° (0° to -9°). • Backrest height adjusts 4 inches into 11 different positions using an
- intuitive, visible button.
- Seat depth adjusts 21/2" in 6 positions.
- · Seat height adjusts pneumatically.


SN Sync™


Adjustment features include:

- · The entire chair rocks in a synchronized free-float mode; backrest reclines 20° (90° to 110°) while the seat reclines 9° (0° to -9°).
- Tension adjustable.
- · Lockable in 6 different positions.
- Backrest height adjusts 4 inches into 11 different positions using an intuitive, visible button.
- Seat depth adjusts 21/2" in 6 positions.
- · Seat height adjusts pneumatically.

Mesh Colors for 057 Model


Black mesh is standard, other colors may increase lead times.





SITMATIC





/155 Silver

Backrest

Height

18"

21½"

231/2"

Upholstered



Seat

Desk Chair

Height from floor

16" - 21"

16" - 21"

16" - 21"

 $Add\ option\ code(s)\ after\ model\ number.\ 60mm\ carpet\ casters\ are\ standard.$

AB \$47.85

Polished

Cal Fire; TB

Headrest;

height.

adjusts 2" in

133.

Upholstered

Width

17"

17"

18"

Custom Fit Options







in white. No

white base.

Armrest Options

Choose one and add as final code to model number.

Upholstered

Width

191/4"

19¼"

191/4"



\$47.85

include Adjustable height.

Arm features

Upholstered

Depth

171/2"

171/2"

17½"

- Adjustable width.
- Adjustable depth.
- Adjustable angle. *Not compatible with SN Control.



+6K Arm features include: Swings back & out

- of the way.
- Height adjustable. · Urethane caps.



Arm features include: · Height adjustable.

· Width adjustable. Urethane caps.

+7K

www.Sitmatic.com

1 (800) 288-1492

Purpose

Desk Chair

Desk Chair

Desk Chair

Tall Stool

Medium Stool

*Shown with optional +1A arms.

*Shown with optional +7K arms.

*Shown with optional +7K arms.

*Shown with optional +1A arms.

SITMATIC°

Price

Cat 5

296.67

331.13 279.45

357.92 306.24

300.50 248.82

336.87 285.19

363.66 311.99

386.63 296.67

423.00 333.04

447.88 357.92

382.80 331.13

378.98 327.30

Your Fabric

245.00

Model

061 SN

061 DT

061 SY

063 SN

063 DT

063 SY

073 SN

073 DT

073 SY

064 DT

065 DT

Function

SN Control

DT Control

SY Control

SN Control

DT Control

SY Control

SN Control

DT Control

SY Control

DT Control

DT Control

Configuration

Mid Back

Medium High Back

Super Beta

Mid Back

Mid Back



Task Seating 061 SN NB +1N Beta mid back with Sync control, seat slider, nylon base and

adjustable height and width arms

in Category 5 fabric



Counter Height 064 DT SU +1N

\$525.76 Beta tall stool with DualTouch control, standring upgrade and adjustable height and width arms in Category 5 fabric



\$350.26

Task Seating

063 SN NB +7K \$342.61

Beta medium high back with Sync control, nylon base and adjustable height and width arms

in Category 5 fabric



Management Seating

073 SY +1A

Super Beta with Advanced Synchron control, seat slider, independent back angle adjustment and adjustable height and width arms, in Category 5 fabric

Backrest		Seat				СОМ	COL	
Upholstered Height	Upholstered Width	Height from floor	Upholstered Width	Upholstered Depth	HFES-100 Depth	Yards of 54" goods	Ft²	
13¾"	15¾"	16" - 21¼"	18½″	17½"	16"	1	15	
18½"	16"	16" - 21¼"	18½″	17½″	16"	1	15	
22¾"	18"	16" - 21¼"	20"	18½″	16"	1¾	26	
13¾"	15¾"	18¼"	18½″	17½"	17"	1	15	

	Overall							
Model	Height	Depth	Width Armless	Width +1A, +1N Arms	Width +1M Arms	Base Diameter		
061	36¼" - 41½"	20½"	18½"	23½" - 27½"	22" - 26"	25"		
063	41" - 461/4"	201/2"	18½"	23½" - 27½"	22" - 26"	25"		
073	45¼" - 50½"	21"	20"	25" - 29"	23½" - 27½"	28"		
062	31¾″	18½"	18½"	23½" - 27½"	22" - 26"	23¼" - 23" d		

www.Sitmatic.com

1 (800) 288-1492

Beta² Options

Add option code. 60mm carpet casters are standard.

Choose one if desired. Add armrest code as final code to model number. Add cost to chair price.

Control Description

10

SN Sync™

Choose one for every chair other than guest chair. Price included on the previous page.

Adjustment features include:

- The entire chair rocks in a synchronized free-float mode; backrest reclines 20° (90° to 110°) while the seat reclines 9° (0° to -9°).
- · Tension adjustable.

DT DualTouch™

(89° to 116°).

Adjustment features include:

in two convenient levers.

· Seat height adjusts pneumatically. • For sliding seat, must add +SS option.

SY Advanced Synchron

Adjustment features include:

seat reclines 9° (0° to -9°).

Tension adjustable.

10° for fine tuning upright posture.

· Lockable in 6 different positions.

- Lockable in 6 different positions.
- Backrest height adjusts 6 inches into 27 different positions using an intuitive, visible lever.

• Independent adjustment of seat and backrest angles

Seat adjusts 12° (0° to -12°) and backrest adjusts 27°

· Backrest height adjusts 6 inches into 27 different

• The entire chair rocks in a synchronized free-float

mode; backrest reclines 20° (90° to 110°) while the

· Seat to backrest angle is independently adjustable

Backrest height adjusts 6 inches into 27 different

positions using an intuitive, visible lever.

• Seat depth adjusts 21/2" in 6 positions.

• Seat height adjusts pneumatically.

- Seat depth adjusts 2½" in 6 positions.
- Seat height adjusts pneumatically.



\$55.51 Air lumbar; inflatable lumbar bolster.

Polished aluminum

base.

Choose as many as desired. Add option code(s) after model number. Add cost of options to chair price.



Longer seat; 18½"w x 21"d.

Headrest: adjusts 6"

in height and 21/2" in

adjustment.

depth, dual pivot angle

\$105.27



CAT 8 Antistatic; See page 50 for pricing.



\$15.31 Medium seat height; 23" - 30¾". Standard on model 065.



\$53.59 Cal Fire: TB 133.



-\$9.57 Nylon base: replaces base with metal structure. Not for use with models 064 & 065.



\$9.57 Extremely low cylinder; seat height range of 151/4" - 193/4".



\$13.40 Nano seat height; 131/4" - 16".



\$17.23 Extended back; Upgrade back size to the next size up. For 063, 064 & 065 models.



PS \$30.62 Petite seat; 16"w x 16"d. *All arms are nonwidth adjustable with this option.



\$17.23 Extended width seat; 20"w x 181/2"d. Standard on model 073.



RT \$3.83 Rear Initial Tilt. RT08 (-2.3°) RT12 (-3.4°) RT16 (-4.6°) RT20 (-5.7°)

\$114.84


\$80.39





Standring; 21" diameter for continual ingress and egress. SÜ Upgrade; for 064 & 065.

SR



Sliding seat; 2½" in six positions. Lever on left side. Spring return. *For DT control only. *Standard on SN & SY.



Tall seat height; 251/2" - 351/2". Standard on model 064 & 066.

Inflatable thoracic

includes VS foam.

Upholstered backrest

shell; add 1yd COM.

Not available in vinyl

ViscoElastic seat foam;

for enhanced leg

circulation.

Work seat;

18½"w x 14½"h.

Extended seat height;

range of 181/2" - 251/2".

For models 061, 063

Extended Standring:

Upgrade for models

24" diameter. XU

064 & 065.

Custom options.

For custom options

customer service.

and pricing, please call

& 073.

or leather.

holster.

\$19.14

\$55.51

\$45.94

\$22.97

\$19.14

\$350

\$260



\$11.48 60mm parquet floor casters; soft tread for wood or vinyl floor.

60mm casters: for

enhanced mobility.

Now standard.



BC \$5.74 60mm braking safety casters; locks when unoccupied.



60mm braking parquet when unoccupied.



GL \$15.31 60mm glides; replace casters



Armrest Options

Adjustment features include:

- Arm height adjusts 4" into 10 different positions.
- Arm width adjusts 2" per side into 6 different
- Arm caps rotate 360° by simply lifting and turning to desired position.
- · Arm caps are 10" long x 4" wide, sculpted urethane, resilient yet mar proof.
- · Field installable.



- Arm width adjusts 2" per side into 6 different positions.
- Arm caps are 10" long x 4" wide, sculpted urethane, resilient yet mar proof.
- · Field installable.



+1M \$91.87

Adjustment features include

- Arm caps are 10½" long x 5½" wide, extra soft memory foam.
- Arm height adjusts 4" into 10 different positions.
- Arm width adjusts 2" per side into 6 different positions.
- Arm caps rotate 360° by simply lifting and turning to desired position.

\$51.68

· Field installable.



Adjustment features include:

- Angled arm uprights for aesthetics.
- Arm height adjusts 4" into 10 different positions.
- Arm width adjusts 2" per side into 6 different
- Arm caps are 10½" long x 4" wide, sculpted urethane, resilient yet mar proof.
- · Field installable.



\$63.16

Adjustment features include:

- · Arms swing back and out of the way.
- Arm height adjusts 3" into 6 different positions.
- Arm caps are 10½" long x 4" wide, sculpted
- urethane, resilient yet mar proof.
- · Field installable.



+3N Arm features include:

· Black nylon.

Fixed C-arm.

• Field installable.

+3P

Arm features include: • Polished aluminum finish.

• Fixed C-arm.

• Field installable.

www.Sitmatic.com

1 (800) 288-1492

\$28.71

\$72.73

Purpose Desk Chair

Desk Chair

Desk Chair

Configuration

Mid Back

Medium High Back

Super Alpha

Function

PB Control

ST Control

SX Control

PB Control

ST Control

SX Control

PB Control

ST Control

SX Control



Your Fabric

352.18 300.50

388.55 336.87

424.91 373.23

357.92 306.24

394.29 342.61

430.65 378.98

445.97 356.01

480.42 390.46

516.78 426.83

Price

Cat 5

Model

161 PB

161 ST

161 SX

163 PB

163 ST

163 SX

173 PB

173 ST

173 SX

Alpha™ Popu	lar Models
-------------	------------

Popular Models	SITMATIC



Task Seating

163 SX +1M \$522.52

Alpha medium high back with SynchroExec control and adjustable $height \,\&\, width \,arms \,with \,wide \,memory \,foam \,arm caps$ in Category 5 fabric



Management Seating

173 SX SS +1N

Super Alpha high back with SynchroExec control, sliding seat, and adjustable height and width arms

\$614.39

in Category 5 fabric

•	Overall	Overall					
Model	Height	Depth	Width Armless	Width +1A, +1N Arms	Width +1M Arms	Base Diameter	
161	36¼" - 41½"	201/2"	18½"	23½" - 27½"	22" - 26"	25"	_
163	41" - 46¼"	20½"	18½"	23½" - 27½"	22" - 26"	25"	
173	45¼" - 50½"	21"	20"	25" - 29"	23½" - 27½"	28"	
162	31¾"	18½"	18½″	23½" - 27½"	22" - 26"	23¼" - 23" d	

www.Sitmatic.com

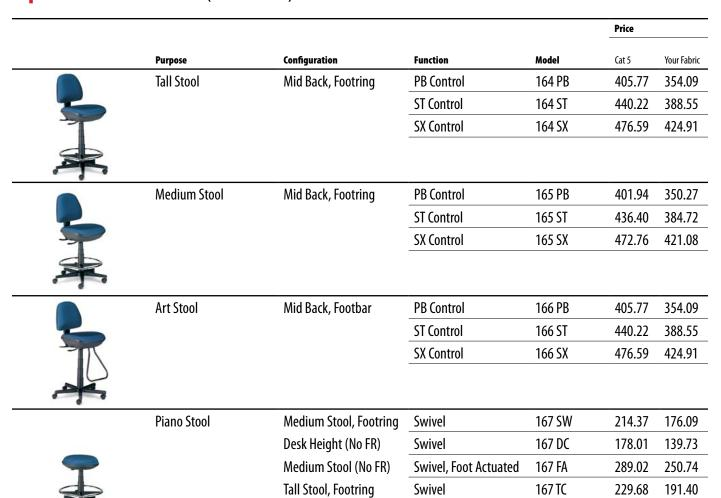
Backrest		Seat				СОМ	COL	
Upholstered Height	Upholstered Width	Height from floor	Upholstered Width	Upholstered Depth	HFES-100 Depth	Yards of 54" goods	Ft ²	
13¾"	15¾"	16" - 21¼"	18½″	17½"	16"	1	15	
18½"	16"	16" - 21¼"	18½″	17½"	16"	1	15	
22¾"	18"	16" - 21¼"	20"	18½"	16"	1¾	26	
13¾"	15¾"	18¼"	18½″	17½″	17"	1	15	

1 (800) 288-1492

13

SITMATIC°

Alpha™ Stool Popular Models





Bench Height 165 ST Alpha medium stool with SingleTouch control

in Category 5 fabric

\$436.40



Counter Height	
166 PB	\$405.77
Alpha art stool with PostureBack control	
in Category 5 fabric	

Dimension

Dimensions			,						
	Overall								
M. J.I	H.S.La	Donath	Width	Width	Width	Base			
Model	Height	Depth	Armless	+1A, +1N Arms	+1M Arms	Diameter			
164	44" - 541/4"	201/2"	18½"	231/2" - 271/2"	22" - 26"	25"			
165	39¼" - 47"	201/2"	18½″	23½" - 27½"	22" - 26"	25"			
166	44" - 54¼"	21"	20"	25" - 29"	23½" - 27½"	25"			
167 SW	19¼" - 27"	171⁄4″	17¼"	n/a	n/a	25"			
167 DC	16¼" - 21½"	17¼"	17¼"	n/a	n/a	25"			
167 FA	22" - 29¼"	17¼"	17¼"	n/a	n/a	25"			
167 TC	24" - 341/4"	17¼"	17¼"	n/a	n/a	25"			

www.Sitmatic.com

Backrest		Seat				СОМ	COL
Upholstered Height	Upholstered Width	Height from floor	Upholstered Width	Upholstered Depth	HFES-100 Depth	Yards of 54" goods	Ft²
13½"	15¾"	23¾" - 34"	18½"	17½"	16"	1	15
13½"	15¾"	19" - 26¾"	18½"	17½"	16"	1	15
13½"	15¾"	23¾" - 34"	18½"	17½"	16"	1	15
n/a	n/a	19¼" - 27"	17¼"	17¼"	16"	1	15
n/a	n/a	16¼" - 21½"	17¼"	17¼"	n/a	3/4	4
n/a	n/a	22" - 29¼"	17¼"	17¼"	n/a	3/4	4
n/a	n/a	24" - 34¾"	17¼″	17¼"	n/a	3/4	4

1 (800) 288-1492

15

Alpha™ Options

SITMATIC

Control Description

Choose one for every chair other than guest chair. Price included on the previous page.



PB PostureBack™

Adjustment features include:

- Free floating, tension adjustable rocking backrest that can be locked into 8 different positions.
- · Seat is fixed at 8° and backrest moves through 23° (89° to 112°).
- Backrest height adjusts 4 inches into 11 different positions using an intuitive, visible lever.
- · Seat height adjusts pneumatically.



ST SingleTouch™

Adjustment features include:

- Independent adjustment of seat and backrest angles in one convenient lever.
- Seat adjusts 12° (0° to -12°) and backrest adjusts 27° (89° to 116°).
- · Backrest height adjusts 4 inches into 11 different positions using an intuitive, visible lever.
- · Seat height adjusts pneumatically.



www.Sitmatic.com

SX SynchroExec™

- Adjustment features include:
- The entire chair rocks in a synchronized free-float
- Adjustable tension and lockable in 8 different
- Backrest reclines 31° (89° to 120°) while the seat reclines 10° (0° to -10°).
- · The seat to backrest angle is independently adjustable 16° for fine tuning upright posture.
- Backrest height adjusts 4 inches into 11 different positions using an intuitive, visible lever.
- Seat height adjusts pneumatically.

Custom Fit Options

Choose as many as desired. Add option code(s) after model number. Add cost of options to chair price.



Polished aluminum base.



Forward Initial Tilt. FT08 (+2.3°) FT12 (+3.4°) FT16 (+4.6°) FT20 (+5.7°)

SITMATIC



Headrest; adjusts 6" in height and 2½" in depth, dual pivot angle adjustment.



Antistatic; See page 49 for pricing.

lumbar bolster.



LS \$42.11 Longer seat; 18½"w x 21"d.



Cal Fire: TB 133.



\$15.31 Medium seat height: 19" - 26¾". Standard on model 165.



Cleanroom Class 1; See page 49 for pricing.



\$13.40 Nano seat height; 131/4" - 16".



\$17.23 Extended back; Upgrade back size to the next size up. For 163, 164, 165 & 166



\$30.62 Petite seat; 16"w x 16"d.



\$9.57 Extremely low cylinder; seat height range of 151/4" - 193/4".

\$17.23



\$3.83 Rear Initial Tilt. RT08 (-2.3°) RT12 (-3.4°) RT16 (-4.6°) RT20 (-5.7°)







\$34.45 Footring; for models 161, 163 & 173.



Sliding seat; 2½" in six positions. Lever on left side. Spring return.

Custom Fit Options Cont'd

Caster Options

Add option code. 60mm carpet casters are standard.



\$19.14 Tall Cylinder; range of 23¾" - 34". Standard on 164 & 166.

holster.

includes VS foam.

shell; add 1yd COM.

ViscoElastic seat foam;

for enhanced leg

circulation.

Work seat;

XS

XU

ZZ

18½"w x 14½"h.

Extended Standring;

Upgrade for models

24" diameter.

064 & 065.

Custom options.

For custom options

customer service.

and pricing, please call

\$22.97

\$19.14

\$133.98

\$99.53

or leather.



60mm casters; for enhanced mobility. Now standard.



\$11.48 60mm parquet floor casters; soft tread for wood or vinyl floor.



BC \$5.74 60mm braking safety casters; locks when unoccupied.



BP \$17.23 60mm braking parquet safety casters; locks when unoccupied.



\$15.31 60mm glides; replace casters



Choose one if desired. Add armrest code as final code to model number. Add cost to chair price.



Adjustment features include:

- Arm height adjusts 4" into 10 different positions.
- Arm width adjusts 2" per side into 6 different
- Arm caps rotate 360° by simply lifting and turning to desired position.
- · Arm caps are 10" long x 4" wide, sculpted urethane, resilient yet mar proof.
- · Field installable.



positions.

- Arm caps are 10" long x 4" wide, sculpted urethane, resilient yet mar proof.
- · Field installable.



\$91.87 +1M

Adjustment features include

- Arm caps are 10½" long x 5½" wide, extra soft memory foam.
- Arm height adjusts 4" into 10 different positions. • Arm width adjusts 2" per side into 6 different
- positions. • Arm caps rotate 360° by simply lifting and turning to desired position.

\$51.68

· Field installable.



Adjustment features include:

- Angled arm uprights for aesthetics.
- Arm height adjusts 4" into 10 different positions.
- Arm width adjusts 2" per side into 6 different
- Arm caps are 10½" long x 4" wide, sculpted urethane, resilient yet mar proof.
- · Field installable.



\$63.16

Adjustment features include:

- · Arms swing back and out of the way.
- Arm height adjusts 3" into 6 different positions.
- Arm caps are 10½" long x 4" wide, sculpted urethane, resilient yet mar proof.
- · Field installable.



+3N \$28.71 Arm features include:

· Black nylon.

Fixed C-arm.

• Field installable.

+3P

Arm features include:

• Polished aluminum finish.

- Fixed C-arm.
- Field installable.

1 (800) 288-1492

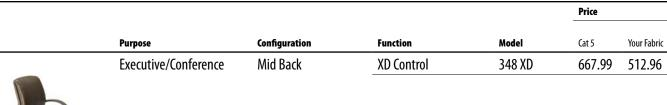
\$72.73

17

SITMATIC°









*Shown with optional polished aluminum base & arms.

349 XD 754.12 560.81 Executive High Back XD Control

*Shown with optional polished aluminum base & arms.



Mid Management and Conference

348 XD AB AA US \$738.81 Allegra mid back with XtremeDuty control, polished aluminum base, polished aluminum arms and upholstered inset strips in Category 5 fabric



Executive Seating

349 XD AB AA US

\$824.94

Allegra high back with XtremeDuty control, polished aluminum base, polished aluminum arms and upholstered inset strips in Category 5 fabric

Dimensions

	Overall							
Model	Height	Depth	Width	Base Diameter				
348	37¼" - 41¾"	25¼"	24¼"	26"				
349	431/2" - 48"	25¼"	24¼"	26"				

Control Description

XtremeDuty control is standard on the Allegra.



XD XtremeDuty™

- Adjustment features include:
- The seat and back recline together in a smooth rocking motion.
- · Tension adjustable.
- Lockable in a firm upright position.
- "Knee-tilt" pivot minimizes feet lifting off the floor as the chair reclines.
- · Seat height adjusts pneumatically.

Custom Fit Options

Choose as many as desired. Add option code(s) after model number.



Polished aluminum base; high arched.

\$116.75



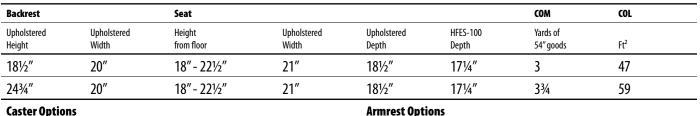
Nylon base; replaces base with metal struc-



Cal Fire; TB 133



\$72.73 Jury base; auto memory return, nonheight adjustable seat.



Caster Options

Add option code. 60mm carpet casters are standard.



60mm casters; for enhanced mobility. Now standard.

60mm parquet floor casters; soft tread for

wood or vinyl floor.



\$15.31 60mm glides; replace casters.



\$17.23 60mm braking parquet safety casters; locks when unoccupied.



Black finished armrests standard. Add as final code to model.

\$13.40 Polished aluminum armrest; inset of mar-proof, resilient urethane.

\$47.85

19



\$5.74 60mm braking safety casters; locks when unoccupied.



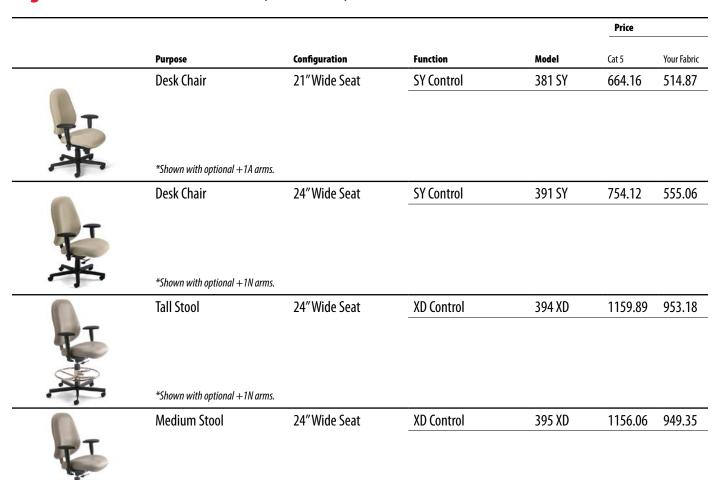
Upholstered inset strip. Does not include +AA option. *(shown with AA option)

www.Sitmatic.com 1 (800) 288-1492

*Shown with optional +1N arms.









Task Seating, 24" Wide Seat

391 SY +1N \$817.28
BigBoss Task with Advanced Synchron control, seat slider,
independent back angle adjustment and adjustable height &
width armrests
in Category 5 fabric



Tall Stool, 24" Wide Seat

394 XD +1N \$1223.05 BigBoss Tall Stool with XtremeDuty control, heavy duty standring and adjustable height & width armrests in Category 5 fabric

Dimensio

	Overall	Overall								
Model	Height	Depth	Width Armless	Width +1A, +1N Arms	Width +1M Arms	Base Diameter				
381	43" - 47½"	24½"	21″	25" - 29"	23½" - 27½"	28"				
391	43" - 47½"	25¾"	24"	28" - 32"	26½" - 30½"	28"				
394	52½" - 62½"	25¾"	24"	28" - 32"	26½" - 30½"	30"				
395	47¾" - 55½"	25¾"	24"	28" - 32"	26½" - 30½"	30"				

www.Sitmatic.com

Backrest		Seat				СОМ	COL	
Upholstered Height	Upholstered Width	Height from floor	Upholstered Width	Upholstered Depth	HFES-100 Depth	Yards of 54" goods	Ft²	
22¾"	19½″	16" - 20½"	21"	21"	17¼"	3	47	
22¾"	22½"	16" - 20½"	24"	23¾"	18½"	4	62	
22¾"	22½"	25½" - 35½"	24"	23¾"	18½"	4	62	
22¾″	22½″	20¾" - 28½"	24"	23¾"	18½″	4	62	

1 (800) 288-1492

21

SITMATIC

Control Description

Choose one for every chair. Price included on the previous page.



SY Advanced Synchron

Adjustment features include:

- The entire chair rocks in a synchronized free-float mode; backrest reclines 21° (90° to 110°) while the seat reclines 11° (0° to -9°).
- · Tension adjustable.
- Lockable in 6 different positions.
- 2 additional rocking ranges, limiting the forward travel by 2½° and 5°.
- · Backrest height adjusts 6 inches into 27 different positions using an intuitive, visible lever.
- Seat height adjusts pneumatically.



XD XtremeDutv™

Adjustment features include:

- · Backrest height adjusts 6 inches into 27 different positions using an intuitive, visible lever.
- · Seat height adjusts pneumatically. *Not compatible with (SS) Sliding Seat.

Custom Fit Options

Choose as many as desired. Add option code(s) after model number. Add cost of options to chair price.



Air lumbar; inflatable lumbar bolster.



Medium seat height; 19" - 26¾". Must be used with XB base.



CAT 8 Antistatic; See page 50 for pricing.



\$13.40 Nano seat height; 131/4" - 16".



BA Standard on SY Independent backrest angle adjustment. Now standard on SY control.





\$99.53 Cal Fire; TB 133.



\$68.90 Tailbone seat; cut-out for coccyx relief. Now includes VS foam.

\$38.28



\$105.27 Headrest; adjusts 6" in height and 2½" in depth, dual pivot angle adjustment.

ViscoElastic seat foam; (memory foam) for enhanced leg circula-

BigBoss™ Task Options

Custom Fit Options Caster Options

Add option code.



PC

BC

Add option code. 60mm carpet casters are standard.

\$38.28

\$124.41

\$103.36



Extended seat height; seat height range of 16¾" - 24¼".

Extended J-bar;

extends seat depth

21/2". Must be used

Extended steel base,

30" diameter.

with XB base.



60mm casters; for enhanced mobility. Now standard.

60mm parquet floor

casters; soft tread for

60mm braking safety

casters; locks when

unoccupied.

wood or vinyl floor.



\$11.48

\$5.74



Armrest Options

Choose one if desired. Add armrest code as final code to model number. Add cost to chair price.

SITMATIC



- Arm height adjusts 4" into 10 different positions. • Arm width adjusts 2" per side into 6 different
- Arm caps rotate 360° by simply lifting and turning to desired position.
- Arm caps are 10" long x 4" wide, sculpted urethane, resilient yet mar proof.

\$63.16

\$91.87

\$51.68

· Field installable.



Adjustment features include:

- Arm caps DO NOT rotate.
- Arm height adjusts 4" into 10 different positions.
- Arm width adjusts 2" per side into 6 different positions.
- Arm caps are 10" long x 4" wide, sculpted urethane, resilient yet mar proof.
- Field installable.



Custom options. For custom options and pricing, please call customer service.



60mm braking parquet safety casters; locks when unoccupied.



\$15.31 60mm glides; replace casters.



\$95.70 ZC Zinc casters; 400+ lbs. users or rough floors.



Adjustment features include:

- Arm caps are 10½" long x 5½" wide, extra soft memory foam.
- Arm height adjusts 4" into 10 different positions.
- Arm width adjusts 2" per side into 6 different positions.
- Arm caps rotate 360° by simply lifting and turning to desired position.
- · Field installable.



Adjustment features include:

- Angled arm uprights for aesthetics.
- Arm height adjusts 4" into 10 different positions.
- Arm width adjusts 2" per side into 6 different
- Arm caps are 101/2" long x 4" wide, sculpted urethane, resilient yet mar proof.
- · Field installable.

positions.

www.Sitmatic.com 1 (800) 288-1492

Purpose

Desk Chair

Desk Chair

Desk Chair

Guest Chair

Jury Chair

Configuration

Low Back, 21"Wide

Low Back, 24"Wide

Mid Back, 21" Wide

Mid Back, 24"Wide

High Back, 21"Wide

High Back, 24"Wide

Low Back, 21"Wide

Low Back, 24"Wide

Mid Back, 21" Wide

Mid Back, 24"Wide

Function

EZ Control

XD Control

Breuer (Cantilever)

Breuer (Cantilever)

SITMATIC

Your Fabric

392.37

434.48 331.13

478.50 375.15

604.83 436.40

547.41 417.26

591.43 461.28

629.71 447.88

673.73 491.90

652.68 511.04

696.70 555.06

658.42 465.11

702.44 509.13

403.86 300.50

530.18 361.75

620.14 489.99

664.16 534.01

702.44 520.61

746.46 564.63

Price

Cat 5

560.81

Model

383 EZ

383 XD

393 EZ

393 XD

388 EZ

388 XD

398 EZ

398 XD

389 EZ

389 XD

399 EZ

399 XD

382 BB

392 BB

388 EZ JB

388 XD JB

398 EZ JB

398 XD JB





Boss mid back with EZ-Tilt control and arms in Category 5 fabric



Executive Seating

\$547.41

399 XD \$702.44
BigBoss high back with XtremeDuty control and arms
in Category 5 fabric

	Overall				
Model	Height	Depth	Width Armless	Width Arms	Base Diameter
383	34¾" - 39¼"	24¾"	20"	24"	28"
388	37¾" - 42¼"	24¾"	n/a	24"	28"
389	43¾" - 48¼"	24¾"	n/a	24"	28"
382	35¼"	25"	20"	24"	23¼"w x 23"d
393	34¾" - 39¼"	26"	23"	27"	28"
398	37¾" - 42¼"	26"	n/a	27"	28"
399	43¾" - 48¼"	26"	n/a	27"	28"
392	35¼"	26¼"	23"	27"	23¼"w x 23"d

www.Sitmatic.com

Backrest		Seat				СОМ	COL
Upholstered Height	Upholstered Width	Height from floor	Upholstered Width	Upholstered Depth	HFES-100 Depth	Yards of 54" goods	Ft²
18¾"	20"	17½" - 22"	20"	18¼″	17¼"	2	31
21¾"	20"	17½" - 22"	20"	18¼″	17¼"	21/2	34
27¾"	20"	17½" - 22"	20"	18¼″	17¼"	2¾	41
18¾"	20"	18½"	20"	18¼″	17¼"	2	31
18¾"	23"	17½" - 22"	23"	19½″	18½"	31⁄4	50
21¾"	23"	17½" - 22"	23"	19½″	18½″	31/2	54
27¾"	23"	17½" - 22"	23"	19½″	18½″	3¾	59
18¾"	23"	181/2"	23"	19½″	18½″	31/4	50

1 (800) 288-1492

25

SITMATIC°

Control Description


Choose one for every chair other than guest chair. Price included on the previous page.



EZ EZ-Tilt™

Adjustment features include:

- The seat and back recline together in a smooth rocking motion.
- · Tension adjustable.
- Lockable in a firm upright position.
- "Knee-tilt" pivot minimizes feet lifting off the floor as the chair reclines.
- Seat height adjusts pneumatically.



XD XtremeDuty™

Best choice for heavy duty applications and users over 350 lbs. Adjustment features include:

- The seat and back recline together in a smooth rocking motion.
- · Tension adjustable.
- Lockable in a firm upright position.
- "Knee-tilt" pivot minimizes feet lifting off the floor as the chair reclines.
- Seat height adjusts pneumatically.

Custom Fit Options

Choose as many as desired. Add option code(s) after model number. Add cost of options to chair price.



\$99.53 Cal Fire; TB 133.

\$13.40



Extended seat height; seat height range of 16¾" - 24¼".



Custom options. For custom options and pricing, please call customer service.

BigBoss™ Options

SITMATIC°

Caster Options

Add option code. 60mm carpet casters are standard.



60mm casters; for enhanced mobility. Now standard.

60mm parquet floor

casters; soft tread for

60mm braking safety

casters; locks when

unoccupied.

wood or vinyl floor.

\$11.48

\$5.74



\$17.23 60mm braking parquet safety casters; locks when unoccupied.

60mm glides; replace

Zinc casters; 400+ lbs.

users or rough floors.

\$95.70

casters.

ZC



- Fixed, aluminum loop arm. • Inset strips are mar-proof, resilient urethane.
- Field installable.
- * Only for models 382, 383, 392 & 393. All other models have loop arms as standard and cannot be specified armless.

Choose one if desired. Add armrest code as final code to model number. Add cost to chair price.

Arm features include:



Armrest Options

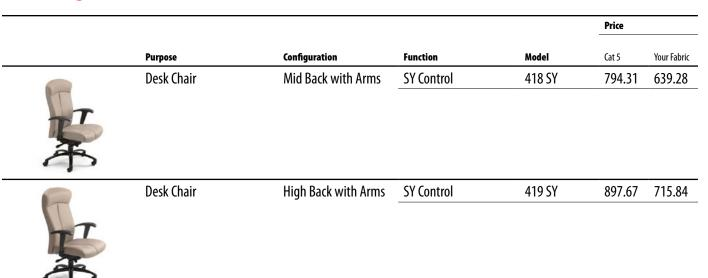
www.Sitmatic.com 1 (800) 288-1492

Posh™ Ergonomic Executive Series 41 (SIN 711-18)

SITMATIC°

Posh™ Ergonomic Executive Popular Models





7		-	
6	-		
1		1	

Management Seating

\$794.31

Posh Ergonomic Executive mid back with adjustable height & width armrests in Category 5 fabric



Executive Seating

419 SY CP \$1050.79


Posh Ergonomic Executive with adjustable height panel arms in Category 5 fabric

Dimensions

	Overall				
Model	Height	Depth	Width +7B, CP, CU Arms	Base Diameter	
418	41½" - 49½"	23¾"	26" - 30"	26"	
419	44½" - 52¼"	251/2"	271/2" - 311/4"	30"	

Control Description

Advanced Synchron control is standard on the Posh Ergonomic Executive.



SY Advanced Synchron

- Adjustment features include:
- The entire chair rocks in a synchronized free-float mode; backrest reclines 20° (90° to 110°) while the seat reclines 9° (0° to -9°).
- Seat to backrest angle is independently adjustable 10° for fine tuning upright posture.
- Tension adjustable.
- Lockable in 6 different positions.
- Backrest height adjusts 4 inches into 11 different positions using a ratchet; simply lift and click into place.
- Inflatable air lumbar bolster.
- Seat depth adjusts 21/2" in 6 positions.
- Seat height adjusts pneumatically.

Custom Fit Options

Choose as many as desired. Add option code(s) after model number.



Polished aluminum base; high arched.



\$40.19 Extended aluminum base; 28" diameter.



CF \$107.18 Cal Fire; TB 133.



\$15.31 Medium seat height; seat height range of 20¾" - 28½". Must use with XA base.



Backrest COL Upholstered Upholstered Height Upholstered Upholstered HFES-100 Yards of Height Width from floor Width 54" goods 27" 47 191/2" 17" - 23" 20" 19½" 16" 3 32" 21½" 17" - 23" 21" 20½" 17" 3½ 59

Caster Options

Add option code. 60mm carpet casters are standard.



60mm casters; for enhanced mobility. Now standard.

60mm parquet floor

casters; soft tread for

wood or vinyl floor.

60mm braking safety

casters; locks when

\$11.48



\$17.23 60mm braking parquet safety casters; locks when unoccupied.



GL \$15.31 60mm glides; replace casters.

Zinc casters; 400+ lbs.

users or rough floors.

\$95.70



Armrest Options

+CU

Arm features include:

Arm features include:

· Field installable.

· Upholstered, panel arms.

· Polyurethane arm caps.

· Upholstered, panel arms.

• Upholstered arm caps.

• Arms adjust in height 3" into 9 different positions.

• Arms adjust in height 3" into 9 different positions.

\$153.12

\$181.83

29

· Field installable.

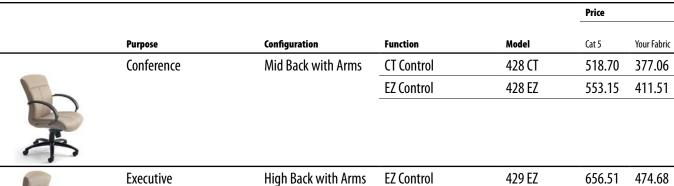
Replaces standard adjustable arms. Add as final code to model. Add addtional ¾ yd. for COM.

www.Sitmatic.com 1 (800) 288-1492

SITMATIC°

Posh™ Popular Models







Mid Back with Arms Breuer (Cantilever) 422 BB 566.55 384.72 Guest



	Overall			
Model	Height	Depth	Width	Base Diameter
428	37" - 42"	27"	24¾"	26"
429	44¼" - 49¼"	28½"	26¼"	26"
422	35¾″	28"	251/2"	25½"w x 28"d

Control Description

Choose one for every chair other than guest chair. Price included above.



CT ConferenceTilt™

- Adjustment features include:
- The seat and back recline together in a smooth rocking motion.
- Tension adjustable.
- · Lockable in a firm upright position.
- Seat height adjusts pneumatically.



EZ EZ-Tilt™

Adjustment features include:

- "Knee-tilt" pivot minimizes feet lifting off the floor as the chair
- The seat and back recline together in a smooth rocking motion.
- Tension adjustable, dual coil spring. Lockable in a firm upright position.
- · Seat height adjusts pneumatically.

Custom Fit Options

Choose as many as desired. Add option code(s) after model number.



\$9.57 Polished aluminum base: high arched.







JB \$72.73 Jury base; auto memory return, nonheight adjustable seat.

NB -\$9.57

replaces





Executive Seating

429 EZ AA AB US

\$727.33

Posh high back with XtremeDuty control, brushed aluminum base, brushed aluminum arms and upholstered inset strips in Category 5 fabric

Backrest		Seat				СОМ	COL	
Upholstered Height	Upholstered Width	Height from floor	Upholstered Width	Upholstered Depth	HFES-100 Depth	Yards of 54" goods	Ft²	
21¼"	19½″	18" - 23"	19½"	19½″	18"	2¾	50	
29"	21½"	18" - 23"	21½"	20½"	19"	31/2	59	
21¼"	19½″	18"	19½"	19½"	18"	2¾	50	

Caster Options

Add option code. 60mm carpet casters are standard.



60mm casters; for enhanced mobility. Now standard.



in Category 5 fabric

BP \$17.23 60mm braking parquet safety casters; locks when unoccupied.

GL \$15.31 casters.



Black finished armrests standard. Add as final code to model.

Armrest Options

\$13.40 Polished aluminum armrest; inset of mar-proof, resilient urethane.



\$11.48 60mm parquet floor casters; soft tread for wood or vinyl floor.

60mm braking safety

casters; locks when

unoccupied.



60mm glides; replace



+US Upholstered inset strip. *(shown with AA option)

www.Sitmatic.com

1 (800) 288-1492

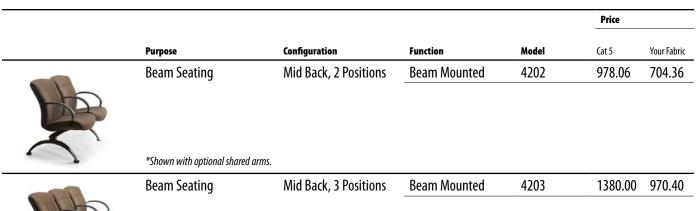
\$47.85

SITMATIC





\$1548.43





*Shown with optional shared arms.

Jury Seating

Mid Back, Auto-Return Pedestal Mounted 428 CT JB 507.68 449.79 **Pedestal Mounted** 428 EZ JB 625.88 484.24



	Overall			
Model	Height	Depth	Width	Base Dimensions
4202	35¾"	29½"	45½"	41¾"w - 26½"d
4203	35¾"	29½"	68¼"	62¾"w - 26½"d
428	37" - 42"	27"	24¾"	8"

Posh Jury Chair Control Description

Choose one for every jury base chair. Price included above.



CT ConferenceTilt™

- Adjustment features include:
- The seat and back recline together in a smooth rocking motion.
- Tension adjustable.
- · Lockable in a firm upright position.
- Seat height adjusts pneumatically.



EZ EZ-Tilt™

- The seat and back recline together in a smooth rocking motion.
- Tension adjustable.
- · Lockable in a firm upright position.
- "Knee-tilt" pivot minimizes feet lifting off the floor as the chair
- Seat height adjusts pneumatically.

Posh Jury Options

Choose as many as desired. Add option code(s) after model number.



+AA \$13.40 Polished aluminum arms: urethane inset strip.



+US \$47.85 Upholstered inset strip. *(shown with AA option)



4202 SA \$1104.38 Posh Beam, 2 position, with shared arms in Category 5 fabric



Beam Seating 4203 SA

Posh Beam, 3 position, with shared arms in Category 5 fabric

Backrest		Seat				СОМ	COL	
Upholstered Height	Upholstered Width	Height from floor	Upholstered Width	Upholstered Depth	HFES-100 Depth	Yards of 54" goods	Ft²	
21¼"	19½"	18"	19½"	18"	18"	5½	82	
21¼"	19½"	18"	19½"	18"	18"	81⁄4	127	
21¼″	19½"	18" - 23"	19½"	19½"	18"	2¾	41	

Posh Beam Options

Add option code and price for each.



Beam Link; links beams together for rows larger than 3



\$84.22 Terminal Arms; black epoxy with urethane inset. Two end arms.



Mid Arm; no terminal

Mid Arms; no terminal arms; 3-Position.

\$42.11

\$84.22



Price above Left Table. MT Price above Middle Table. RT Price above Right Table.

Posh Beam Armrest Options

Choose one and add as final code to model number.



\$126.32 Shared armrests; black aluminum with urethane inset strip for 2-position beams. Includes final

\$168.43 Shared armrests; black aluminum with urethane

inset strip for 3-position beams. Includes final



\$168.43 Dedicated armrests; black aluminum with urethane inset strip for 2-position beams.

\$252.65 Dedicated armrests; black aluminum with urethane inset strip for 3-position beams.

www.Sitmatic.com

1 (800) 288-1492

33

Purpose

Desk Chair

Desk Chair

Desk Chair

*Shown with optional +6K arms.

*Shown with optional +7K arms.

Configuration

Low Back, Standard Seat

Low Back Standard Seat

Low Back, Large Seat

Low Back, Large Seat

Low Back, Extended Seat

Mid Back, Standard Seat

Mid Back, Standard Seat

Mid Back, Large Seat

Mid Back, Large Seat
Mid Back, Extended Seat

Mid Back, Extended Seat

Low Back, Extended Seat SY Control

Mesh Mid Back with Arms SY Control

Mesh Mid Back with Arms SY Control

Your Fabric

390.46 325.38

419.17 354.09

405.77 340.70

434.48 369.41

421.08 356.01

415.34 336.87

444.05 365.58

430.65 352.18

459.36 380.89

445.97 367.49

474.68 396.20

574.21 509.13

493.82

558.89

449.79

384.72

Price

Cat 5

Model

511 SB

511 SY

512 SB

512 SY

513 SB

513 SY

521 SB

521 SY

522 SB

522 SY

523 SB

523 SY

541 SY +7K

542 SY + 7K





Task Seating

522 SY +6K \$522.52

Posh Operational mid back with Advanced Synchron control and adjustable height, retractable arms in Category 5 fabric



Task Seating

552 SY +7K \$591.43
Posh Mesh with Advanced Synchron control and adjustable height

and width arms in Category 5 fabric

	T
AE.	
3	
	->

 Desk Chair
 Mesh Back with Arms
 SY Control
 552 SY +7K
 591.43
 526.36

 Mesh Back with Arms
 SY Control
 553 SY +7K
 606.74
 541.67

Function

SB Control

SY Control

SB Control

SY Control

SB Control

SB Control

SY Control

SB Control

SY Control

SB Control

SY Control

Dimensions

	Overall	Overall Overall						
Model	Height	Depth	Width Armless	Width +7K, +6K Arms	Base Diameter			
511	341/2" - 42"	241/2"	19"	24¾" - 29"	26"			
512	341/2" - 42"	25½"	21"	26¾" - 31"	26"			
513	341/2" - 42"	26½"	23"	28¾" - 33"	26"			
521	381/2" - 46"	241/2"	19"	24¾" - 29"	26"			
522	38½" - 46"	25½"	21"	26¾" - 31"	26"			
523	38½" - 46"	26½"	23"	28¾" - 33"	26"			
552	39½" - 48"	25½"	n/a	26¾" - 31"	26"			

www.Sitmatic.com

Backrest		Seat				СОМ	COL	
Upholstered Height	Upholstered Width	Height from floor	Upholstered Width	Upholstered Depth	HFES-100 Depth	Yards of 54" goods	Ft²	
17"	17"	17½" - 22½"	19"	19"	16"	1½	22	
17"	17"	17½" - 22½"	21"	20"	17"	1¾	26	
17"	17"	17½" - 22½"	23"	21"	18"	2	30	
21"	18"	17½" - 22½"	19"	19"	16"	1½	22	
21"	18"	17½" - 22½"	21"	20"	17"	1¾	26	
21"	18"	17½" - 22½"	23"	21"	18"	2	30	
39¾"	21½"	17½" - 22½"	21"	20"	17"	1	15	

1 (800) 288-1492

35

SITMATIC

Choose one for every chair. Price included on the previous page.



Control Description

SB Basic Synchron

Adjustment features include:

- The entire chair rocks in a synchronized free-float mode; backrest reclines 20° (90° to 110°) while the seat reclines 9° (0° to -9°).
- Tension adjustable.
- Lockable in 6 different positions.
- · Backrest height adjusts 6 inches into 27 different positions using an intuitive, visible lever.
- Seat height adjusts pneumatically.



SY Advanced Synchron

Adjustment features include:

- Seat depth adjusts 2½" in 6 positions.
- Seat to backrest angle is independently adjustable 10° for fine tuning upright posture.
- The entire chair rocks in a synchronized free-float mode; backrest reclines 20° (90° to 110°) while the seat reclines 9° (0° to -9°).
- Tension adjustable.
- · Lockable in 6 different positions.
- Backrest height adjusts 6 inches into 27 different positions using an intuitive, visible lever.
- · Seat height adjusts pneumatically.

Custom Fit Options

Choose as many as desired. Add option code(s) after model number. Add cost of options to chair price.



\$9.57 Polished aluminum base; high arched.



Nylon base; replaces aluminum base.



\$21.05 Independent back angle adjustment; 10° for fine tuning. Standard on SY control.



\$13.40 Nano seat height: 131/4" - 16". Must use with NB or XA.



\$53.59 Cal Fire; TB 133.



Rear initial tilt; RT08 (-2.3°) RT12 (-3.4°) RT16 (-4.6°) RT20 (-5.7°)





\$21.05 Sliding seat; 2½" in six positions. Standard on SY control.



\$34.45 Footring.



\$114.84 Standring; 21" diameter for continual ingress and egress.



\$15.31 Medium seat height; 19" - 26¾".



\$19.14 Tall Cylinder; range of 23¾" - 34".

Posh™ Operational Options

Custom Fit Options Caster Options

Choose as many as desired.

Add option code. 60mm carpet casters are standard.



Tailbone seat; cut-out for coccyx relief. Now includes VS foam.

Upholstered backrest

shell. Not available in

vinyl or leather. Add 1

ViscoElastic seat foam;

for enhanced leg

Extended aluminum

use with MC and TC

Extended seat height;

15¾" - 23¼". Must use

with NB or XA.

Custom options.

customer service.

For custom options

and pricing, please call

base; 28" diameter. For

circulation.

yd for COM.

\$61.25

\$47.85

\$22.97

\$40.19

\$30.62



6C 60mm casters; for enhanced mobility. Now standard.



\$11.48



60mm parquet floor casters; soft tread for wood or vinyl floor.



60mm braking safety

60mm braking parquet

safety casters; locks

60mm glides; replace

when unoccupied.

GL

casters.

casters; locks when

unoccupied.

BC

\$5.74

\$17.23

\$15.31



Armrest Options

· Field installable.

Adjustment features include:

• Arm height adjusts 4" into 10 different positions.

• Arm width adjusts 2" per side into 6 different

• Arm caps are 101/2" long x 4" wide, sculpted

urethane, resilient yet mar proof.

Adjustment features include: • Arm height adjusts 3" into 6 different positions.

- Arms swing back and out of the way.
- Arm caps are 10½" long x 4" wide, sculpted
- urethane, resilient yet mar proof.



Black finished armrest with resilient urethane inset is standard. Add cost to chair price.



SITMATIC

\$51.68

\$63.16

\$91.87

\$72.73

37

Adjustment features include:

- Arm height adjusts 4" into 10 different positions.
- Arm width adjusts 2" per side into 6 different positions.
- Arm caps rotate 360° by simply lifting and turning to desired position.
- Arm caps are 10" long x 4" wide, sculpted urethane,
- resilient yet mar proof.
- · Field installable.



+1M

Adjustment features include:

- Arm height adjusts 4" into 10 different positions.
- Arm width adjusts 2" per side into 6 different positions.
- Arm caps rotate 360° by simply lifting and turning to desired position.
- Arm caps are 10½" long x 5½" wide, extra soft memory foam.
- · Field installable.



+3N \$28.71

- Arm features include:
- Fixed C-arm.
- Field installable.

+3P Arm features include:

• Fixed C-arm.

Polished aluminum.




\$28.71

Arm features include: Fixed loop arm.

· Field installable.

www.Sitmatic.com 1 (800) 288-1492





Cart Holds 8 Chairs 909 82.30



Guest Seating 902 \$310.07 Aria with arms in Category 5 fabric



Training Seating
902 TR BR \$421.08
Aria with writing tablet and bookrack
in Category 5 fabric

Custom Fit Options

Add option code(s) after model number. Add cost of option to chair price.



BR \$22.9 Bookrack.



CF \$53.59 Cal fire; TB 133.



GC \$7.66
Ganging clips; priced per chair.



TL \$88.04 Tablet arm; left.

TR \$88.04 Tablet arm; right.

Dimensions

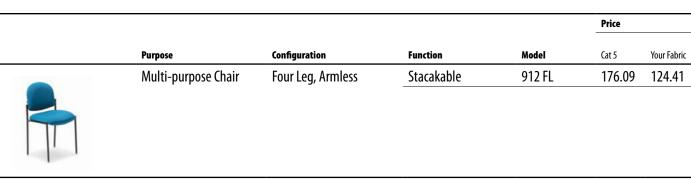
	Overall		Backrest	Backrest Seat			СОМ		COL	
Model	Height	Depth	Width	Upholstered Height	Upholstered Width	Height from floor	Upholstered Width	Upholstered Depth	Yards of 54" goods	Ft²
902	31¼"	23¼"	23¾"	14¾"	18½"	17½"	19"	18½"	11⁄4	19
909	18¾″	31"	21″	n/a	n/a	n/a	n/a	n/a	n/a	n/a

www.Sitmatic.com

38

Jack™ Popular Models

SITMATIC°





Multi-purpose Stool Stool, Armless Stacakable 914 FL 273.71 222.03



Multi-purpose Chair Bariatric Chair w/ Arms Stacakable 918 FL DA 532.10 401.94



Cart Holds 10 Chairs, 8 Stools Cart 919 86.13

Add \$95 net for orders less than 8 chairs.

Dimensions

	Overall					
Model	Height	Depth	Width Armless	Width Arms		
912	31¾"	22"	191⁄2"	23¼"		

Custom Fit Options

Choose as many as desired. Add option code(s) after model number.



Standard
Rounded
backrest;
standard on
Jack models
except 918



SQ N/C Squared backrest.



CR N/C Crowned backrest. Standard on 918 model.





WU Wood I with re able sli include option.

SITMATIC°

WU \$30.62 Wood back with removable slip cover; includes WB option.



Guest Seating

912 FL DA \$195.23

Jack chair, four-leg frame, dedicated arms
in Category 5 fabric



Guest Seating

912 FL CB CH RJ WB \$250.74

Jack chair, four-leg frame, crowned backrest, chrome frame,
casters, wood backrest
in Category 5 fabric

Backrest		Seat				СОМ	COL
Upholstered Height	Upholstered Width	Height from floor	Upholstered Width	Upholstered Depth	HFES-100 Depth	Yards of 54" goods	Ft²
12¾"	17¾"	19"	17¾"	19"	18½"	1	16

Custom Fit Options

Choose as many as desired. Add option code(s) after model number.



BR \$17.23 Bookrack.



CF \$34.45 Cal fire; TB 133.



Chrome frame.



Ganging clips



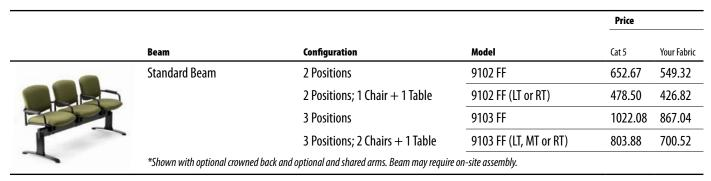
Rolling Jack. 60mm carpet casters are standard.

www.Sitmatic.com

1 (800) 288-1492

Jack™ Beam Popular Models





Layout Design

If you provide a floor plan, Sitmatic would be pleased to assist you in planning your auditorium or lobby. If at all possible, please send your drawings in electronic format, such as Autocad, to layouts@sitmatic.com. The drawings will be populated and returned to you with the bill of materials necessary to complete the project.

Please remember, because flooring specifications vary, floor mounting fasteners are not supplied. Sitmatic can assist you with technical information on installation options, or perform the installation on your behalf. *Contact Sitmatic for special beam lengths.

Dimensions

	Overall			
				Base
Model	Height	Depth	Width	Dimensions
9102	31½"	20"	40"	231/4"d x 40" w
9103	31½"	20"	60"	23¼"d x 60"w

Custom Fit Options

Choose as many as desired. Add option code(s) after model number.



Standard Round backrest; standard.



backrest.



SQ N/C



WB \$42.11 Wood back; maple for 2 pos beams. WB \$63.16 Wood back; maple



SITMATIC°

Cal fire, TB 133; for 2 pos beam. CF \$103.36 Cal fire, TB 133; for 3 pos beam.

Public Seating	¢1,000,00

9103 FF CB SA

\$1,068.02

Jack Beam, 3 position, crowned back, shared arms in Category 5 fabric

Backrest		Seat				СОМ	COL	
Upholstered Height	Upholstered Width	Height from floor	Upholstered Width	Upholstered Depth	HFES-100 Depth	Yards of 54" goods	Ft²	
12¾″	17¾"	18"	17¾"	19"	18½″	2	31	
12¾"	17¾"	18"	17¾"	19"	18½″	3	47	

Standard Beam Armrest Options

Choose one if desired. Add armrest code as final code to model number. Add cost to chair price.



DA \$30.62 Dedicated arms; for 2 pos beams. DA \$45.94







Terminal arms; 2 outter arms



Additional Options

Beam Link; links beams together

BL \$19.14



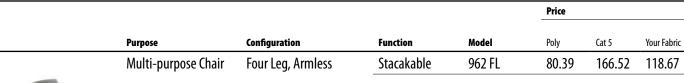
LT Price above Left Table. MT Price above Middle Table. RT Price above Right Table.

www.Sitmatic.com

1 (800) 288-1492

Easy™ Popular Models







Multi-purpose Chair Four Leg, Armless, Stacakable 962 FL NP UB 231.59 145.46
Upholstered Seat & Back



Multi-purpose Stool Bariatric Chair w/ Arms Stacakable 964 FL 135.89 210.54 172.26



Cart Holds 10 Chairs, 8 Stools Cart 969 86.13

Add \$95 net for orders less than 8 chairs.

Dimensions

Dillielisions				
	Overall			
Model	Height	Depth	Width	
962	31¼″	231⁄4"	23¾"	

Standard Seat & Back Colors

Custom colors available; minimum 200 chairs. Contact customer service for lead times and pricing. Additional colors may be published online.



/131 Black



/ IJZ WIIICE



/133 G



/ 134 Na



/135 Sand

SITMATIC°



N S p b a

NP N/C
Solid, nonperforated
backs available in all
colors.



962 FL \$80.39
Easy chair, four-leg frame, armless in Poly



Guest Seating

962 FL DA RE \$210.54

Easy chair, four-leg frame, arms, casters, upholstered seat in Category 5 fabric

Backrest		Seat				СОМ	COL	
Height	Width	Height from floor	Upholstered Width	Upholstered Depth	HFES-100 Depth	Yards of 54" goods	Ft²	
14¾"	18½"	17½"	19"	18½"	18"	3/4	12	

Custom Fit Options

 $\label{lem:Add-option} \mbox{Add option code(s) after model number. Add cost of option to chair price.}$



BR \$19.14 Bookrack. Includes underseat shell.



Dedicated Arms; color matches back and seat.



Retractable ganging clips. Includes underseat shell.



Rolling Easy.
Option for 962
models only. 60mm
carpet casters are
standard.



Underseat shell.



TR \$86.13 Tablet arm; depth adjustable. Not compatible with other arm options. *Left tablet not available.

BI Bla SF Sil *C

BK N/C
Black frame; epoxy.

SF N/C
Silver frame; epoxy.

*Chrome frame is

www.Sitmatic.com

1 (800) 288-1492

Beam

Standard Beam

Configuration

2 Position; Chairs Only

3 Position; Chairs Only

AeroBeam™ Upgrade 2 Position; Chairs Only

to layouts@sitmatic.com. The drawings will be populated and returned to you with the bill of materials necessary to complete the project.

Same as above; fully uholstered

If you provide a floor plan, Sitmatic would be pleased to assist you in planning your auditorium or lobby. If at all possible, please send your drawings in electronic format, such as Autocad,

Please remember, because flooring specifications vary, floor mounting fasteners are not supplied. Sitmatic can assist you with technical information on installation options, or perform the

3 Position; 2 Chairs + 1 Table

2 Position; 1 Chair + 1 Table

3 Position; Chairs Only

Depth

201/2"

201/2"

201/2"

201/2"

3 Position; 2 Chairs + 1 Table

2 Position; 1 Chair + 1 Table







Easy Beam, 3 poistion, armless, upholstered seats in Category 5 fabric



Public Seating


\$775.17

9603 AE SP \$1,056.53 Easy Beam, AeroBeam upgrade, 3 position, shared polished arms, upholstered seats in Category 5 fabric

Backrest		Seat				СОМ	COL	
Upholstered Height	Upholstered Width	Height from floor	Upholstered Width	Upholstered Depth	HFES-100 Depth	Yards of 54" goods	Ft²	
14¾"	18½″	17″	19"	18½"	18"	1½	27	
14¾"	18½″	17"	19"	18½"	18"	21⁄4	34	
14¾"	18½″	18"	19"	18½"	18"	1½	27	
14¾"	18½″	18"	19"	18½"	18"	21⁄4	34	

Standard Beam Armrest Options

Choose one if desired. Add armrest code as final code to model number. Add cost to chair price.



for 2 pos. beam. DA \$45.94









Table Options

Additional Options



Choose and add suffix below for placement of the table top.



AeroBeam™ Armrest Options

Choose one if desired. Add armrest code as final code to model number. Add cost to chair price.



DP \$222.02 Dedicated arms; Polished 2 pos. DP \$333.04



Shared arms; Polished 2 pos. SP \$166.52



TP \$111.01 Terminal arms; Polished aluminum. Outer arms only.



Price above Left Table; while seated. Price above Middle Table. Price above Right Table; while seated.

www.Sitmatic.com

1 (800) 288-1492

46

Model

9602 FF

9603 FF

9602 AE

9603 AE

Layout Design

Custom colors available on request. Contact customer service for lead times. Additional colors may be published online.

Standard Seat & Back Colors

installation on your behalf. *Contact Sitmatic for special beam lengths.

Overall

Height

32"

32"

33"

33"









SITMATIC

Cat 5

555.06

685.21

428.74

493.81

775.17

970.40

706.27

836.42

593.34

723.49

447.88

512.95

890.01

744.55

874.70

Your Fabric

445.96

497.64

375.14

400.03

612.48

690.95

597.17

648.85

484.24

535.92

394.28

419.17

727.32

635.45

687.13

1085.24 805.79

Price

363.66

488.07

514.87

401.94

352.18

602.91

553.15

Base

23¼"d x 40"w

231/4"d x 60"w

23"d x 48"w

23"d x 72"w

Model

9602 FF

9603 FF

9602 AE

9603 AE

40"

60"

48"

72"

9603 AE UB

9602 AE NP UB

9602 AE (LT or RT)

9602 AE NP UB (LT or RT)

9603 AE (LT, MT or RT)

9603 AE NP UB (LT, MT or RT)

9602 FF NP UB

9603 FF NP UB

9602 FF (LT or RT)

9602 FF NP UB (LT or RT)

9603 FF (LT, MT or RT)

9603 FF NP UB (LT, MT or RT)

N/C Solid, nonperforated backs available in all

Alpha™ ESD & Cleanroom Series 16 & 17 (SIN 711-18)

SITMATIC°

					Price
	Purpose	Configuration	Function	Model	Cat 5 Your Fabric
1.650.00	Desk Chair	Mid Back	PB Control	161 PB	Call for quote.
			ST Control	161 ST	Call for quote.
			SX Control	161 SX	Call for quote.
4					
	Desk Chair	Medium High Back	PB Control	163 PB	Call for quote.
			ST Control	163 ST	Call for quote.
			SX Control	163 SX	Call for quote.
7					
	Desk Chair	Super Beta	PB Control	173 PB	Call for quote.
			ST Control	173 ST	Call for quote.
			SX Control	173 SX	Call for quote.
7					
	Tall Stool	Mid Back	PB Control	164 PB	Call for quote.
			PB Control	164 ST	Call for quote.
7	Medium Stool	Mid Back	PB Control	165 PB	Call for quote.
			PB Control	165 ST	Call for quote.

Custom Fit Options

Add option code(s) after model number. See the Alpha Options page for more options. 60mm carpet casters are standard.



CR See Above Cleanroom Class 1; must use Cat 3 or 8 vinyl, no fabric. *See Cleanroom

\$34.45

Sliding seat; 2½"

in six positions.

Spring return.

Lever on left side.



Extended width seat; 20"w x 181/2"d. Standard on model 173.

SR \$80.39

For models 164

& 165.



60mm parquet floor casters; soft tread for wood or vinyl floor.

height; range of

15¾" - 23¼". For

models 161, 163

& 173.



Armrest Options Choose one and add as final code to model number.

\$63.16

Adjustment features include: • Arm height adjusts 4" into 10 different positions. Arm width adjusts 2" per side into 6 different positions. Arm caps are 10" long x 4"

wide, sculpted urethane, resilient yet mar proof. • Field installable.

BigBoss™ Task & Beta² ESD (SIN 711-18)



					Price
	Purpose	Configuration	Function	Model	Cat 5 Your Fabri
Q _T	Desk Chair	24" Wide, Armless	SY Control	391 SY	Call for quote.
A.	*Shown with optional +1N arms.				
	Tall Stool	24" Wide, Armless	XD Control	394 XD	Call for quote.
I	Medium Stool	24" Wide, Armless	XD Control	395 XD	Call for quote.
	*Shown with optional +1N arms.				
	Desk Chair	Medium High Back	SN Control	063 SN	Call for quote.
F			DT Control	063 DT	Call for quote.
			SY Control	063 SY	Call for quote.
	*Shown with optional +7K arms.				
	Desk Chair	Super Beta	SN Control	073 SN	Call for quote.
			DT Control	073 DT	Call for quote.
			SY Control	073 SY	Call for quote.
1	*Shown with optional +1A arms.				
6	Tall Stool	Mid Back	DT Control	064 DT	Call for quote.
T	Medium Stool	Mid Back	DT Control	065 DT	Call for quote.
黑	*Shown with optional +1N arms.				

Custom Fit Options

Add option code(s) after model number. See the Beta² / Boss Task Options page for more options. 60mm carpet casters are standard.



Antistatic; Use Category 8 fabric or vinyl. *See prices above.

Extended seat

height; range of

15¾" - 23¼". For

391 & 063 models





PC \$11.48

floor casters; soft

tread for wood

or vinyl floor.

60mm parquet



60mm casters;

for enhanced mobility. Now standard.

ZC \$95.70

400+ lbs. users

or rough floors.

For BigBoss Task

Zinc casters;



Armrest Options

Choose one and add as final code to model number.

\$63.16 Adjustment features include: • Arm caps DO NOT rotate. Arm height adjusts 4" into

10 different positions. Arm width adjusts 2" per side into 6 different positions.

Arm caps are 10" long x 4" wide, sculpted urethane, resilient yet mar proof.

· Field installable.

www.Sitmatic.com

1 (800) 288-1492

Fixed Seating



Fixed Seating Installations

SITMATIC°

Sitmatic not only offers the industry's greatest range of sizing options for their office chairs, but also offers multiple fixed seating solutions, including the following:

- Performing Arts Centers
- Courthouse Seating (Including: Courtroom Audience, Jury Box & Jury Assembly Area)
- **Corporate Training Facilities**
- City Council Chambers
- **Higher Education Classrooms**
- Sport Venues Luxury Boxes

The quickest lead times in the industry allow us to meet requirements for projects where quick response is a necessity. Complete in-house design, installation and project management services assure a flawless end result in any environment. For more information visit www.sitmatic.com/seating-catalog/fixed-seating/

	Series	Function				
	Tuxedo	Fixed Seating				
		Architecturally specified auditorium seating from the ground up. Tuxedo was designed with those that design in mind. At its heart, Tuxedo isn't a chair, it's a seating design platform.				
777	·	t: www.sitmatic.com/seating-catalog/fixed-seating/e for pricing, design and layout info at (800) 288-1492.				
	Easy Beam	Beam Mounted Seating				
	•	Crisp, clean lines, with perforated design details on the back, compliemnt current architectural trends across a broad range of applications.				
	·	t: http://sitmatic.com/seating-catalog/multipurpose/ for design and layout info at (800) 288-1492.				
	Jack Beam	Beam Mounted Seating				
	to fill all guest, lunchroom, b possibilities and extensive fa contemporary office setting. More product information at	The goal was to create one family of chairs with the options and configurations to fill all guest, lunchroom, breakroom and meeting room needs. With wood possibilities and extensive fabric and finish options, Jack seating is at home in any contemporary office setting. More product information at: http://sitmatic.com/seating-catalog/multipurpose/jack/. Call customer service for design and layout info at (800) 288-1492.				
	Posh Beam	Beam Mounted Seating				
PAS	optional polished aluminum	Exquisite details abound in Posh seating: traditional French stitching on all seams, optional polished aluminum arms and base and sophisticated chair controls. The result is seating with elegance and beauty that will never go out of style.				
	•	www.sitmatic.com/seating-catalog/executive-seating/ or pricing, design and layout info at (800)288-1492.				
	BigBoss Jury	Pedestal Mounted Seating				
6	·	The Boss combines exceptional comfort and unsurpassed durability in a complete family of management seating. Full scale, heavy-duty jury seating.				
T	•	www.sitmatic.com/seating-catalog/executive-seating/r pricing, design and layout info at (800)288-1492.				
	Posh Jury	Pedestal Mounted Seating				
Bo	optional polished aluminum	Exquisite details abound in Posh seating: traditional French stitching on all seams, optional polished aluminum arms and base and sophisticated chair controls. The result is seating with elegance and beauty that will never go out of style.				
T	•	More product information at: www.sitmatic.com/seating-catalog/executive-seating/posh. Call customer service for pricing, design and layout info at (800)288-1492.				



The Ray Charles Performing Arts Theater at Morehouse College, Atlanta, GA Tuxedo



University Arena "The Pit" at The University of New Mexico, Albuquerque, NM Tuxedo



Campbell University, Buies Creek, NC



Beale Air Force Base, Beale AFB, CA

Posh Jury / Tuxedo



Los Angeles Superior Court — Jury Assembly, Los Angeles, CA



BMCC / Tribeca Performing Arts Center, New York, NY

www.Sitmatic.com

1 (800) 288-1492

51





Warranty

Sitmatic product is covered by a comprehensive lifetime structural warranty with a ten year warranty on wear components. There are no weight restrictions and 24-hour usage is covered. For complete details, please contact your Sitmatic representative.

Freight Included

Freight is prepaid and allowed for orders over \$100 net, meaning this pricer includes shipping charges from the factory to a commercial dock. Orders under \$100 net are subject to a \$19 handling charge. The product is cartoned and a few models are partially unassembled. This pricer does not include guaranteed delivery times, residential delivery, delivery to a building without a dock, inside delivery, blanket-wrap shipments, storage, prior notification, expedited shipping, or destinations outside the continental United States. For any of these services, please contact Customer Service for the costs. Freight claims, unfortunately, must be the responsibility of the recipients, although Sitmatic will assist in any way possible.

COM

Customer's Own Material

Yardage listed in this price list is based on a worst case scenario: non-railroaded fabrics and small quantities of chairs. If your fabric can be railroaded or you are ordering a large quantity, please contact Customer Service for actual yardage requirements, which may be less than the published amount. We will always make our best effort to pattern match at seams, but pattern matching results are not guaranteed. Generally, commercial quality fabrics require no prior approval. We recommend latexbacked fabrics of man-made fibers, 9 oz. per running yard or better. If the fabric you choose to send us is not of this quality, please discuss the fabric and its use with Customer Service before sending us the fabric.

Return Policy

Because Sitmatic's product is custom manufactured to meet exact customer requirements, we ask that you take care in specifying. In the event that you need to return chairs,

normally up to 75% is charged if ordered in error by the customer. If in Sitmatic's judgement, the product is in new condition and readily resalable, the restocking fee may be waived or reduced. Contact Customer Service for specific item information. Some products particularly custom engineered items that are individual specific, cannot be returned.

Cancellation Charge

No cancellation charges will be assessed if the customer cancels prior to production. Commencement of production constitutes Sitmatic's procurement of order specific components or actual construction or the seating, whichever is earlier. Usually, but not necessarily, this is one week before shipment. After production begins, actual and reasonable costs will be charged. All cancellation charges will be billed within six months after notification of cancellation.



Public Area Seating

Information regarding this product is covered in the comprehensive specification manual entitled "Fixed Seating & Tables: Pricing & Specification Guide." Contact Customer Service for your copy.

Legal Notices

Sitmatic® and Aria® are registered trademarks of Sitmatic. Possession of this price list does not constitute an offer to sell. Ownership of the product changes to consignee FOB our Fullerton, California factory. Pricing & Specification subject to change without notice.

Fabric Yardage of Sitmatic fabric is available at the following list prices: Cat 2 \$22.97 M2 \$42.11 M3 Cat 3 \$34.45 \$51.68 Cat 4 \$42.11 **M4** \$66.99 Cat 5 \$86.13 M5 \$82.30 Cat 6 \$124.31 M6 \$93.79 Cat 8 \$66.99 M7 \$103.10 M1 \$30.62 **M8** \$156.95

Sitmatic

1800 Raymer Avenue Fullerton, California 92833

Tel. 800.288.1492

714.888.2500

Fax 714.888.2505 Email Info@Sitmatic.com

Website www.sitmatic.com

©2017 Sitmatic